


VGA Camera with 1/2" CCD Sensor

## GigE uEye<sup>®</sup>SE UI-6210SE-M / UI-6210SE-C




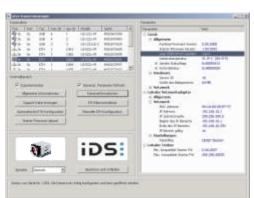


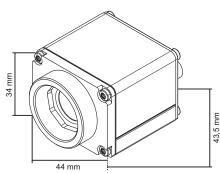
The GigE uEye® SE extends the broad range of uEye® industrial cameras by very compact models with Gigabit Ethernet interface, specially tailored to the needs of plant and machinery manufacturers. The bandwidth is 2.5 times higher than with USB and cable lengths up to 100 m are possible.



Sensor Characteristics UI-6210SE-M







Dimensions GigE uEye SE CCD-Model



Interface Sensor Technology Model description (color) Model description (Mono)

Resolution (h x v)
Resolution Category / Pixel Class

Sensor size Shutter

max. fps in Freerun Mode at full resolution max. fps in SW Trigger Mode at 1 ms exposure

Exposuretime in Freerun Mode Exposuretime in Trigger Mode

AOI Modes
AOI with 320 x 240 Pixels (CIF)

Subsampling Modes Subsampling Factors Resolution, fps

Binning Modes Binning Method

Binning Factors Resolution, fps

Mono: Maximum Gain Color: Maximum Gain RGB/Master Additional Gain Boost with Factor

Sensor Model Pixel Clock

Pixelpitch in µm Full Well Capacity Optical Size Aspect Ratio Exact Real Diagonal

In scope of delivery:

Powerful, easy to handle uEye SDK
uEye Demo and Programexamples
executable and Source Code.
uEye Camera Manager
TWAIN, Active-X and Direct Show
(WDM) drivers
Interfaces for ActivVision Tools,
Common Vision Blox, HALCON,
LabVIEW and Neurocheck
GenICam™ Interface

Driver for Windows 2000, XP, VISTA and Linux\*

## The characteristics at a glance

Gigabit Ethernet CCD (Sony) UI-6210SE-C UI-6210SE-M

640 x 480 VGA

1/2" Global

75 fps

65 fps

40 μs - 630 ms 40 μs - 10 min

H + V<sup>2</sup> 122 fps

-

H + V<sup>2</sup> (Mono) H + V: Sum

x2, x3, x4 320 x 240, 135 fps 212 x 160, 183 fps 160 x 120, 221 fps 20,78x 4x /12x 2x (Mono)

ICX414 5 - 30 MHz

9,9 32.000 e-6,34 x 4,75 mm 4:3 7,9 mm, 1/2,0"

<sup>2</sup> = Use increases frame rate

\* = in preparation

